



Master's Programs

Master of Applied Geosciences

Dr. Yvette Bordeaux, Director

Master of Behavioral and

Decision Sciences

Carter Timon, Associate

Director

Master of Chemical Sciences

Dr. Tina Ross, Director

Master of Environmental

Studies

Dr. Yvette Bordeaux, Director

Master of Liberal Arts/Master of

Philosophy of Liberal Arts

Dr. Chris Pastore, Director

Master of Science/Master

of Philosophy in

Organizational Dynamics

Dr. Amy Ware, Director



Student Records Office

Chris Veitz
Director

Leigh Anne Scarborough Assistant Director

Steven Grant Coordinator

Contact: LPS@sas.upenn.edu 215.746.7040





New Student To Do List

- 1. Submit your Intent to Enroll via your application
- 2. Set up your PennKey and password (if you don't already have one)
- 3. Set up your **SAS** email (if you don't already have one)
- 4. Register your contact information in the **Penn Directory**
- Check in with your Program Coordinator or Advisor about courses before registering in <u>Path@Penn</u>
- 6. After you have registered, get your PennCard at the PennCard Center (2nd floor of the Penn Bookstore, 3600 Walnut Street)



PennKey

- A PennKey is your username for the PennKey authentication system.
 Paired with an associated password, a PennKey is required to authenticate your identity for access to many of Penn's networked systems and services.
- You will receive your PennKey via e-mail within 3-5 business days after LPS receives your acceptance of admission.
- If you need your PennKey sooner, please visit the Registrar's Office on campus in the Franklin Building at 3451 Walnut Street.
- For more information visit www.upenn.edu/computing/pennkey



School of Arts & Sciences Email

- An official Penn email address is <u>required</u> for all students. If you haven't done so already, please set up your SAS email by visiting <u>www.sas.upenn.edu/computing/help/students/email</u>
- Once you have set up your SAS email account, you will need to add your SAS email to the Penn directory: www.upenn.edu/directories
- If you do not add your email to the Penn Directory, you will not receive important communication from instructors, LPS, or the University.



PennCard

- After you have registered for classes, you will need to get your student ID called the PennCard.
- This is the official university identification card and it provides access to campus buildings and facilities.
- When on campus, you must carry your PennCard at all times.
- If you work for Penn or HUP, you will need to add your student status to your existing card.
- The PennCard Center is on the 2nd Floor of the Bookstore, which is located at 3600 Walnut Street.



PennCard

IMA STUDENT


- 1. Expiration Date: PennCards must be renewed upon expiration
- 2. Name: Name of the cardholder
- 3. PennCard Number: The number on your PennCard consists of 3 parts.
 - 1. Sample PennCard Number: 12345678 00
 - 2. Part 1 (123456) is the BIN or Bank ID Number
 - 3. Part 2 (12345678) is your Penn ID Number
 - 4. Part 3 (00) is the tracking code which represents the number of times your PennCard has been replaced (01 means you have replaced your physical PennCard one time.)
- 4. University Status: Your PennCard is specific to your University status (student, faculty, staff, etc.)
- 5. Lost/Stolen Cards contact Information: Lost or stolen cards must be reported immediately to the PennCard Center or to Public Safety.
- 6. Financial Options: You can use your PennCard as a debit card for banking by linking it with an account from one of Penn's Banking Partners: the Student Federal Credit Union at the University of Pennsylvania or PNC Bank. You can also put PennCash on your PennCard
- 7. Magnetic Strip: This is the most important part of the card. It houses the information that enables all financial transaction, access to University buildings, library privileges and dining services.
- 8. Contactless Technology: This image indicates that your card is equipped with contactless technology and has an embedded chip and antenna which transmits the Penn ID when it is held within a few inches of the card reader. Contactless card readers are being installed across the University and will be identified by the same symbol.





PennPortal

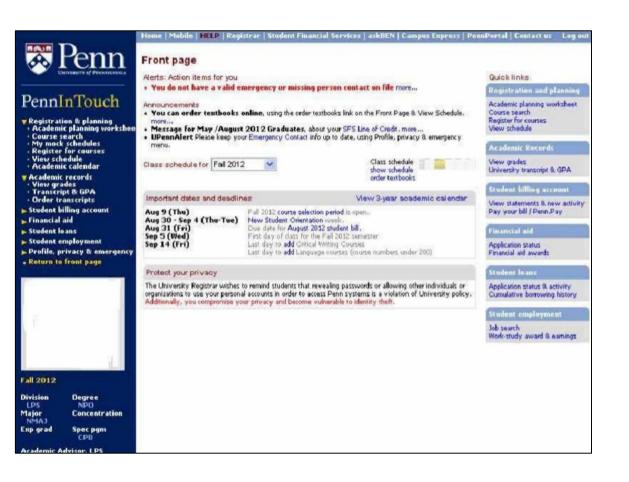
- Access via the Penn main page: <u>www.upenn.edu</u>
- Click on Current Students on the top navigation bar
- PennPortal provides access to all important electronic systems including:
 - Billing
 - Canvas
 - Health and Welfare
 - Penn InTouch



https://portal.apps.upenn.edu/penn_portal/portal.php



Penn InTouch



Penn InTouch is the student gateway to academic, financial information where you can:

- Search and register for courses
- Check grades
- · View and pay tuition bill
- Update contact information

pennintouch.apps.upenn.edu



The LPS Website

- Information for all students under the Students tab
- LPS Online <u>Course Guide</u>
- The LPS <u>calendar</u>, which is <u>different</u> from the University's calendar
- LPS events and announcements
- Student Handbooks and Forms



https://www.sas.upenn.edu/lps/



LPS Academic Calendar

- Students are responsible for knowing the dates on the academic calendar
- Includes all important deadlines:
 - Semester start and end dates
 - Add/drop deadlines
 - Exam schedules
 - Holidays and breaks

http://www.sas.upenn.edu/lps/about/academic-calendar



Who can help me?

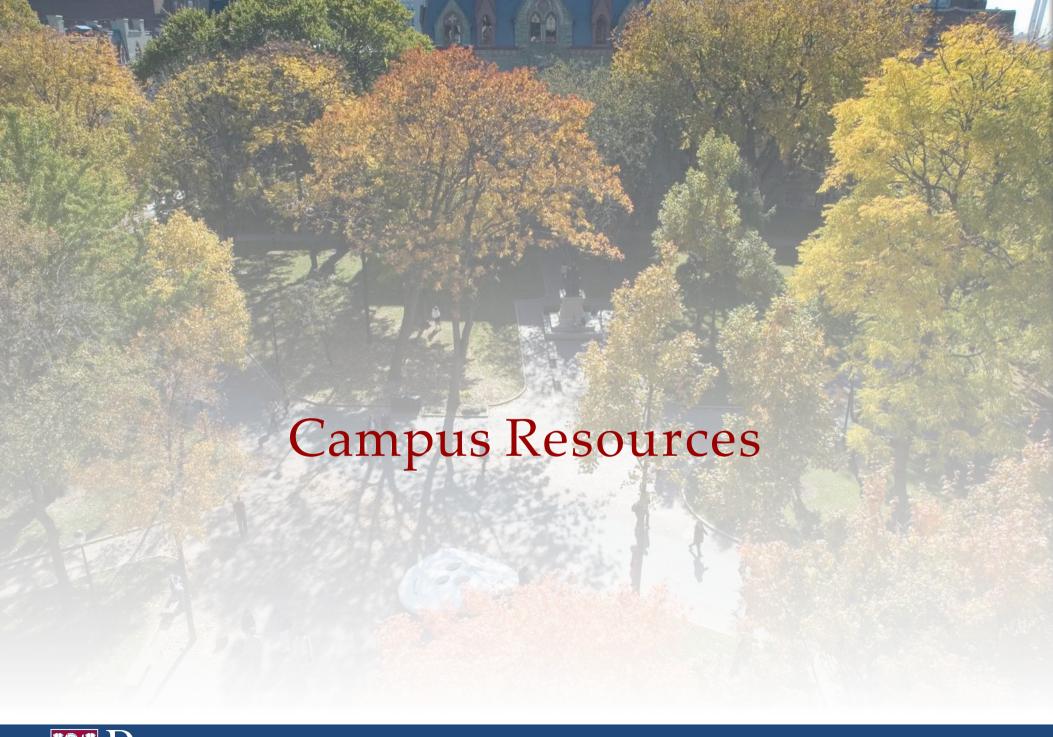
Program Coordinator/Advisor

- Questions about curriculum or requirements
- Circumstances that might affect course attendance, completion, or success
- Course planning
- Other program issues

LPS Student Records Office

- Registration difficulties
- Billing questions/concerns
- Enrollment verification letters
- Extending graduation date

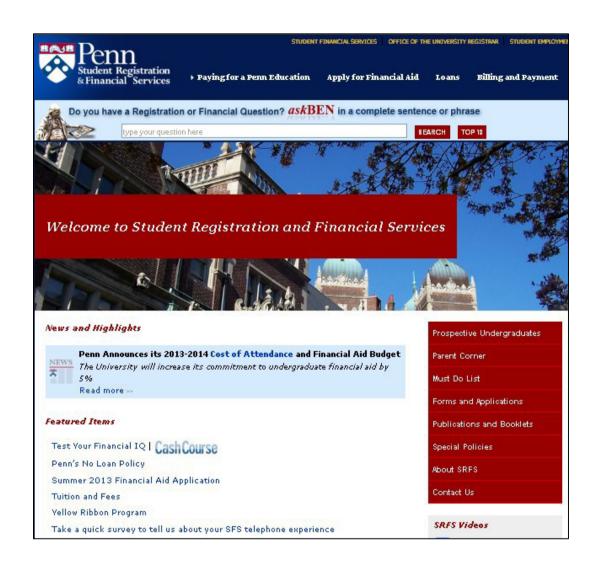






Student Financial Services

- Find your SFS advisor
- More information about billing
- Forms
- Student employment information
- A special LPS section of FAQs



https://srfs.upenn.edu/



The Graduate Student Center



- Resources for graduate students
- Programs and workshops
- Social and networking opportunities
- Fmail newsletter

http://www.gsc.upenn.edu/



The Tutoring Center


- Schedule appointments online
- Learn about other tutoring options
- Learn how to become a tutor



www.vpul.upenn.edu/tutoring



Weingarten Learning Resource Center



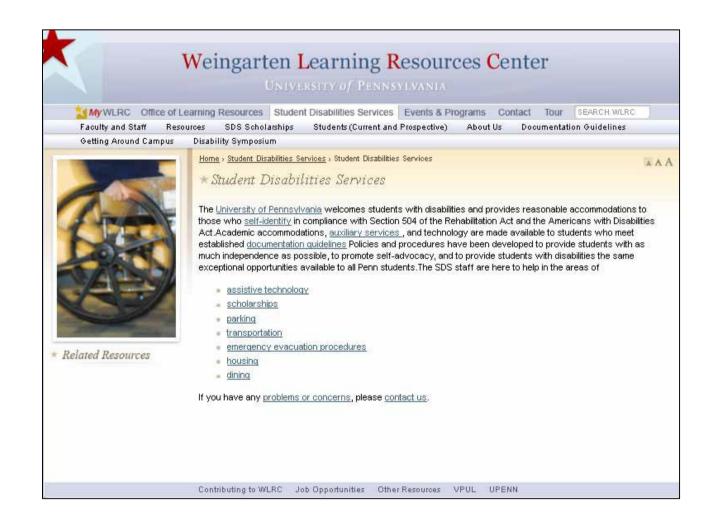
- Scheduled workshops
- One-on-one appointments
- Self help resources
- Study space

www.vpul.upenn.edu/lrc



Student Disability Services

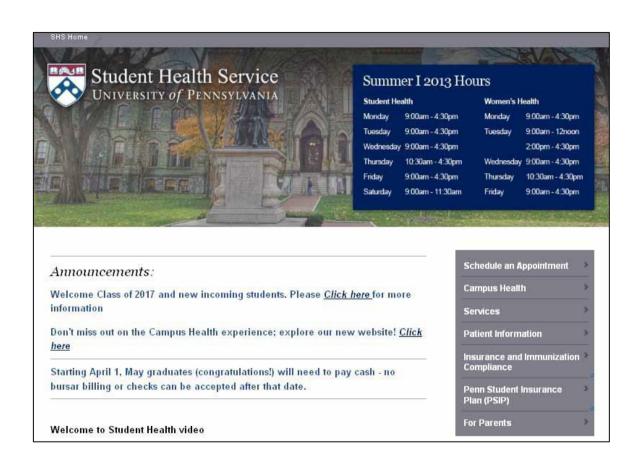
- Help with short term and chronic disabilities
- Accommodation assistance
- Documentation information
- Confidential



www.vpul.upenn.edu/lrc/sds



Student Health Services



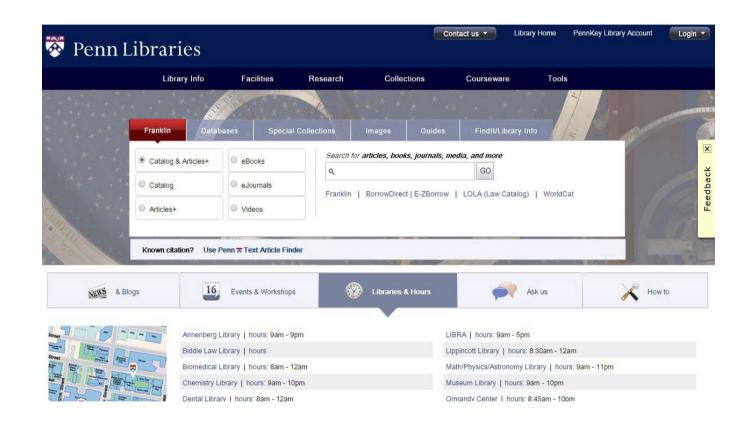
- Insurance Information
- Appointment scheduling
- Health information
- Services offered

www.vpul.upenn.edu/shs



Van Pelt/Library Resource System

- Chat with reference librarians online
- Speak with librarians in person
- Assistance with locating references and resources
- Inter-library borrowing options



www.library.upenn.edu



Counseling and Psychological Services



- Appointments
- Services
- Online Self-help
- Workshops
- Resources for helping someone you know

www.vpul.upenn.edu/caps







For more student resources and organizations, please visit the

Penn Portal



Penn and Health System Employees

- LPS does not approve, administer, or apply tuition benefits for the University or Health System.
- To use your tuition benefits, you will need to apply.
- Contact your employer's Tuition Benefits administrator:
 - Penn Tuition Benefits
 - Penn Medicine Benefits



Billing and Financial Aid

LPS and Student Financial Services (SFS) work together on tuition matters. LPS applies tuition charges to your bill; SFS provides the options for paying your bill.

Information on billing:

- Monthly bills are based on periods of registration activity
- Notification of your bill will be sent to the email in the Penn Directory
- Billing schedule: www.sfs.upenn.edu/billing/billing-schedule.htm
- SFS Checklist for LPS students: https://srfs.upenn.edu/financial-aid/apply/lps-checklists
- Questions about your bill and charges should go to LPS at 215.746.6900
- Questions your Financial Aid should go to Student Financial Services, Franklin Building, 3451 Walnut Street, or www.sfs.upenn.edu



Parking and Transportation



- Penn Parking Services is located at 3401 Walnut Street, Suite 447A
- Parking information including permits, rates, and locations



 SEPTA and Penn bus and shuttle service maps



http://cms.business-services.upenn.edu/parking



Division of Public Safety

- Contact for Emergencies:
 - 511 (on-campus)
 - · 215-573-3333 (off campus)
- Walking Escort Service: 215.898.WALK
- 300 <u>Blue Light</u> phones for Penn Police assistance
- <u>Penn Guardian</u> GPS identification in emergencies
- Property registration



www.publicsafety.upenn.edu





COURSE GUIDE

LPS Course Guide

Fall 2016 Courses

It's not too early to think about your spring classes. Check out the Fall 2016 courses to

Find Fall 2016 Courses

LPS offers hundreds of courses so use the following links or try the advanced search to

Fall 2016 Featured Courses

Here's a sampling of the diverse and topical courses offered by LPS for Fall

Visit www.sas.upenn.edu/lpscourses

for the list of current courses offered

o Omme

More Options

Introduction to Paleopathology

Important Dates

View full Academic Calendar

Spring 2017 Program Dates

Advance registration: Oct. 31 - Nov. 13

Student Resources



LPS Contact Information

College of Liberal & Professional Studie

3440 Market Street, Suite 100 Philadelphia, PA 19104-3335

Tolonhano (715) 808.7371





Search

Programs & Offerings

Students

Admissions

Tuition & Financing

Campus Life

About LPS

About LPS

Through our programming and our community, the College of Liberal and Professional Studies proudly embodies the University of Pennsylvania's mission to encourage lifelong learning relevant to a changing global society.

Questions?

Please contact us at any time for assistance

LEARN MORE ABOUT LPS >

215.898.7326

lps@sas.upenn.edu_

www.sas.upenn.edu/lps

Academics

What LPS program is

best for you?